



GRAND RESIDENCES



PROPOSED SIGNAGES & WAY FINDING DESIGN FOR GURGAON GATEWAY, SECTOR 112-113, GURUGRAM



#### CONCEPT OF SIGNAGE

DESIGN IS INSPIRED BY THE LOGO COLOURS, THE IMAGE & ARCHITECTURAL ELEMENTS OF GURGAON GATEWAY

## **DESIGN CONSIDERATIONS**

- Easy to Understand
- Few Elements, direct simple communication
- · Feel of Luxury associated with the image of the property





## ABOUT THE PROJECT GURGAON GATEWAY

PRESTIGIOUS PROJECT MODERN ARCHITECTURE

QUALITY CONSTRUCTION

RANGE OF FEATURES DESIGNED TO BE MORE ENVIRONMENTAL FRIENDLY

Designed in collaboration with HB Design, Singapore, Gurgaon Gateway is nothing short of a masterpiece. As you make your way down the driveway you'll find yourself in front of a stunningly modern dubhouse (community building), and a landscape a luxury resort would be proud of. Throughout this estate, you'll see modern tributes to traditional Indian architecture. The tiered design of the lush landscape is inspired by the stepped wells of temple cities, and the terrace pavilions recall gazebo-like chatris found in palaces.

Greenery is something else you'll find in abundance. Swathes of it cover the gardens and landscape — collectively, they cover the estate's 8.875 acres. The only thing you won't find in plenty is neighbours — just enough to provide privacy in the midst of community.

Even the towers were designed with care. Varying from 6 to 24 storeys, they're arranged in a formation that allows air to flow virtually unimpeded and sunlight to reach every corner. The result is a beautifully designed landscape with fewer people per acre than most developments.







#### TYPES OF SIGNAGES

BRANDING WAY- FINDING & INFORMATION EMERGENCY & EVACUATION TRAFFIC





PROPOSED SIGNAGES & WAY FINDING DESIGN FOR GURGAON GATEWAY, SECTOR 112-113, GURUGRAM





PROPOSED SIGNAGES & WAY FINDING DESIGN FOR GURGAON GATEWAY, SECTOR 112-113, GURUGRAM



#### THE ICON IS AN AID IN WAYFINDING. ICONS HELP USERS TO IDENTIFY THE AREAS EASILY.





ICONS

# $\leftarrow \rightarrow \quad \checkmark \quad \land \quad \land \quad \lor$

ARROW DESIGN FOR DIRECTIONS





ARROWS

OWS

## ABCDEFGHIJKLMNOPQRSTUVWXYZ

## 1234567890

FONT NAME: CENTURY GOTHIC

FEATURES: CLARITY, MODERN LOOK





FONTS




When it comes to finishes, considering the entire look and feel of building, we have taken finishes used which match with the overall surrounds of the GURGAON GATEWAY























**REFERENCE IMAGES** 





BRANDING

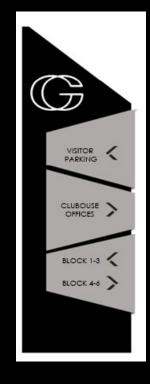




PROPOSED SIGNAGES & WAY FINDING DESIGN FOR GURGAON GATEWAY, SECTOR 112-113, GURUGRAM



















ENTRY GATE

**OPTION 2** 









SECURITY AT ENTRY











#### WAY- FINDING & INFORMATION

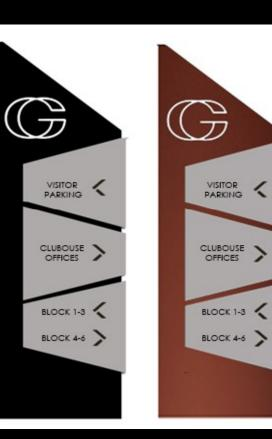




PROPOSED SIGNAGES & WAY FINDING DESIGN FOR GURGAON GATEWAY, SECTOR 112-113, GURUGRAM

TATA







**OPTION 1** 

OPTION 2





EXTERNAL SIGNAGE

SIZE: 5'X22" "

DIRECTIONAL







SIZE: 2'6"X 1'

BUILDINGS













SIZE: 5'X22" "

**KIDS AREA** 







SIZE: 10'X12'

KIDS AREA







SIZE: 5'X22" '

KIDS AREA





- TENNIS COURTS ARE FOR EXCLUSIVE USE OF RESIDENTS
- CHILDREN UNDER 18 MUST BE ACCOMPANIED BY PARENTS
- GUESTS MUST BE ACCOMPANIED BY A RESIDENT AT ALL TIMES.
- FOOD OR GLASS OBJECTS ARE NOT ALLOWED IN THE TENNIS COURTS
- PETS, BICYCLES OR SKATEBOARDS ARE NOT ALLOWED IN THE TENNIS COURTS
- ALL PLAYERS MUST WEAR ONLY TENNIS SHOES

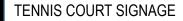
TIMINGS OF THE COURTS ARE FROM 6 AM TO 8 PM



GURG G

TATA





SIZE: 2' 6"X1' 6

## **TENNIS COURT RULES**

OOD OR GLASS OBJECTS ARE NOT LLOWED IN TENNIS SPORTS COURT. O PETS IN THE TENNIS SPORTS OURT.

O DISRUPTIVE BEHAVIOR OR ISTURBANCE TO OTHERS.

ENNIS SHOES MUST BE WORN ON PORTS COURT AT ALL TIMES. UESTS MUST BE ACCOMPANIED Y A RESIDENT AT ALL TIMES. ONE UEST PER RESIDENT. TENNIS PORTS COURT IS FOR THE XCLUSIVE USE OF RESIDENTS.

LEASE DISPOSE OF ALL TRASH ROPERLY.

USIC MUST BE AT LOW LEVELS. HILDREN UNDER 18 MUST BE CCOMPANIED BY A PARENT OR UARDIAN.

PLAY AT YOUR OWN RISK TENNIS SPORTS COURT HOURS 10 AM - 10 PM



## **TENNIS SHOES ONLY**

**NO** BLACK SOLE SHOES SKATE-BOARDS BICYCLES

















SWIMMIMG POOL SIGNAGE











SWIMMIMG POOL SIGNAGE

#### SIZE: 2' 6"X1' 6"

MANDATORY/ WARNING SIGNS







PROPOSED SIGNAGES & WAY FINDING DESIGN FOR GURGAON GATEWAY, SECTOR 112-113, GURUGRAM











SIZE: 2' 6"X1' 6"


MANDATORY/ WARNING SIGNS

## PARKING





PROPOSED SIGNAGES & WAY FINDING DESIGN FOR GURGAON GATEWAY, SECTOR 112-113, GURUGRAM



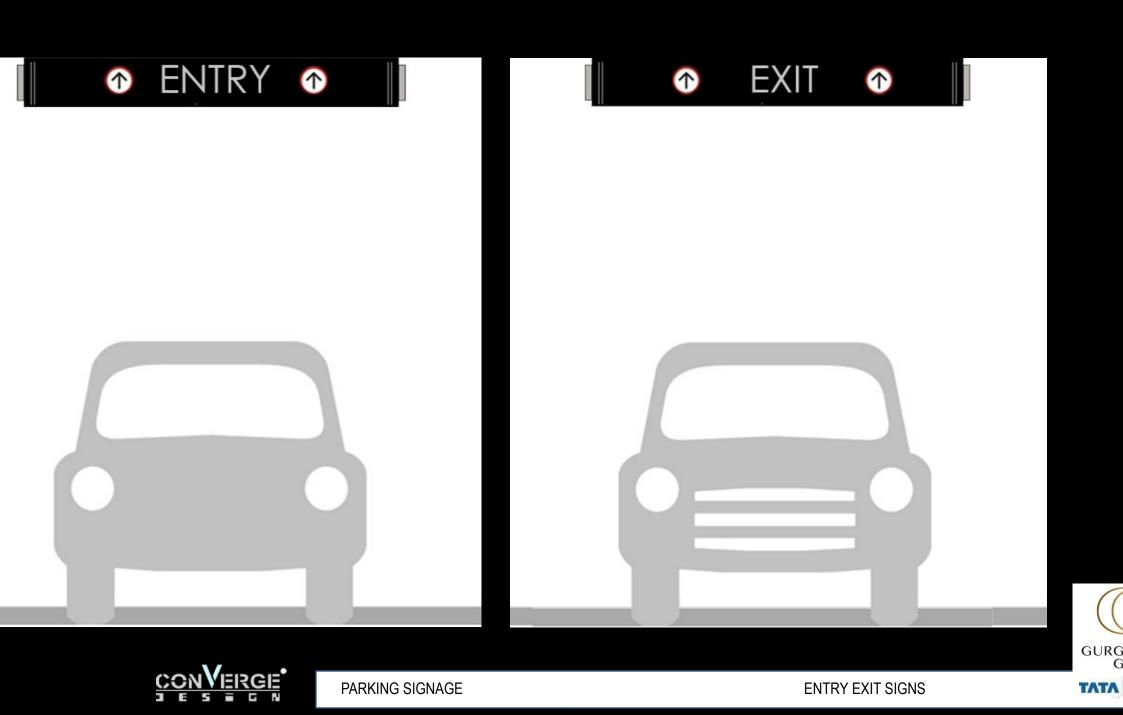




PARKING SIGNAGE

REFERENCE IMAGES

TATA









PARKING SIGNAGE

ENTRY EXIT SIGNS



## 🐼 no entry 🛷 📗

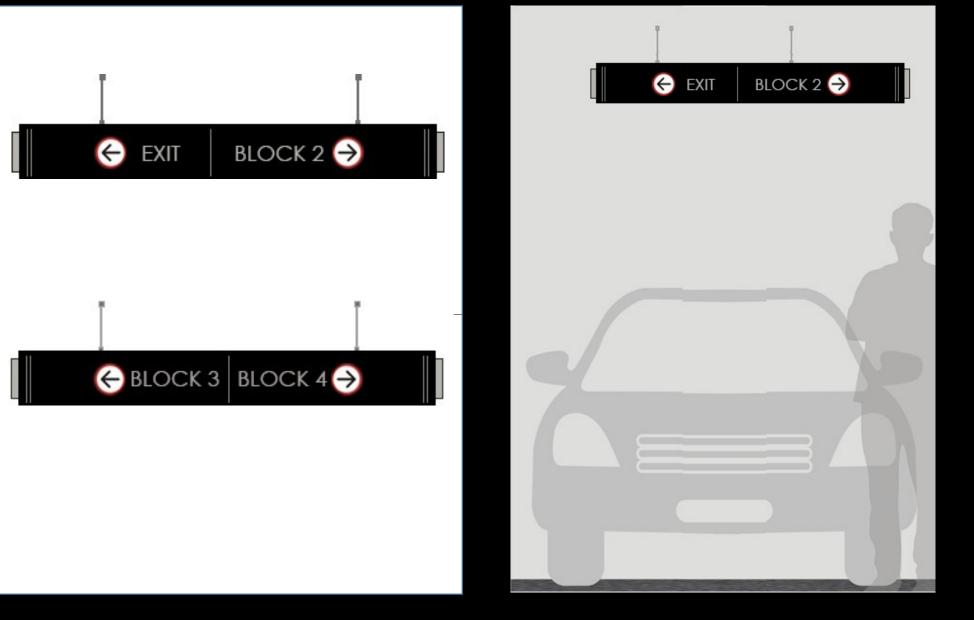




PARKING

DOUBLE SIDED CEILING- HUNG SIGNAGE







PARKING

DOUBLE SIDED CEILING- HUNG SIGNAGE











PARKING NUMBERS & DOUBLE SIDED CEILING- HUNG SIGNAGE

#### INTERNAL SIGNAGE CLUB

BRANDING WAY FINDING EMERGENCY /EVACUATION





PROPOSED SIGNAGES & WAY FINDING DESIGN FOR GURGAON GATEWAY, SECTOR 112-113, GURUGRAM









CLUB ENTRANCE

1'6"X 3'6"

INTERNAL SIGNAGE











CLUB ENTRANCE

1'6"X 3'6"

INTERNAL SIGNAGE




The glass panels can be used to convey an exciting image of the activity in store





INDOOR POOL

**GLASS GRAPHICS** 





In order t create a calmer and more unified look the colour of the mural can be extended across 2 walls In the form of a plain or textured finish. This band can contain required signage which can be changed/ added as desired



Depth Indicators can be in paint finish or with vinyl stickers





INDOOR POOL

1'6"X 3'6"

SAFETY SIGNAGE







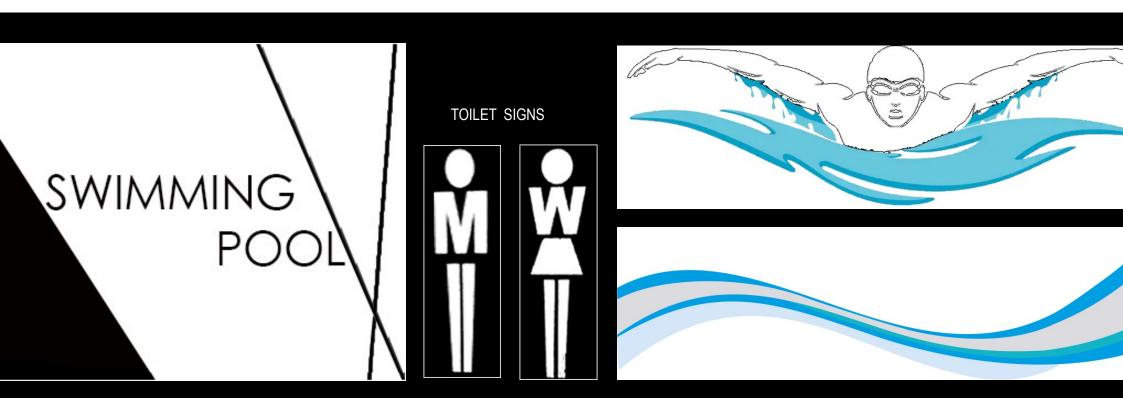
FIRST FLOOR POOL LOBBY







FIRST FLOOR POOL LOBBY



#### ENTRANCE DOOR & INDOOR POOL WINDOW GRAPHIC

GN



ICE DOOR SIGN



TATA



FIRST FLOOR POOL LOBBY









GYM






GYM



#### NTRANCE SIGN













WINDO DOOR WALL GRAP







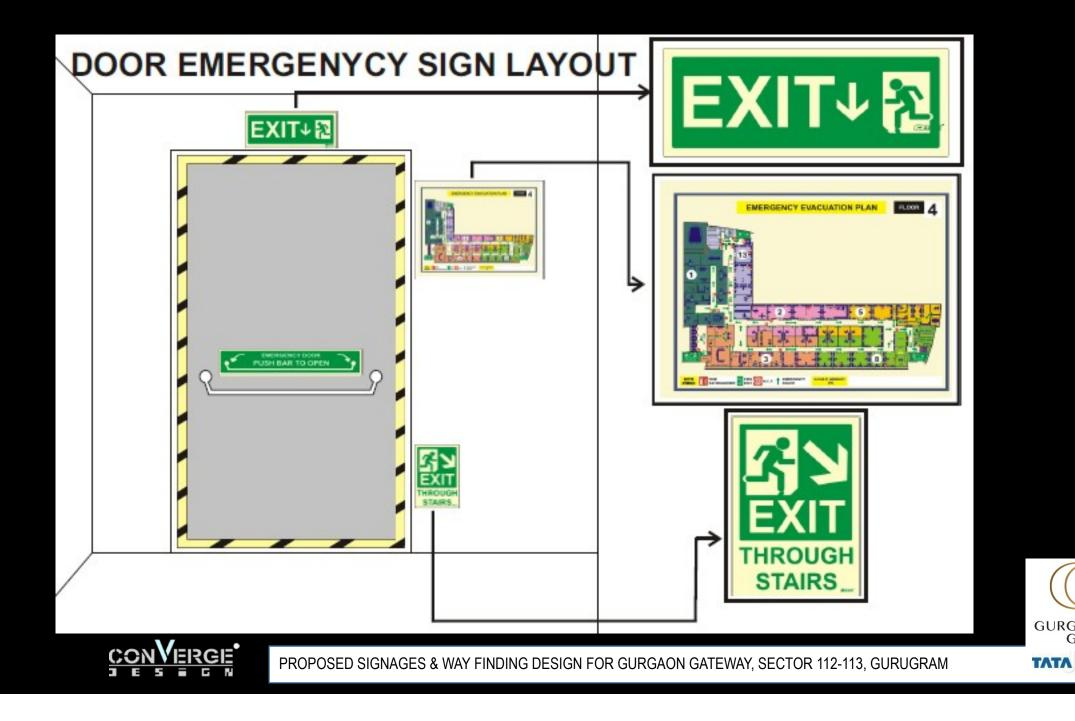


### **EMERGENCY & EVACUATION**






PROPOSED SIGNAGES & WAY FINDING DESIGN FOR GURGAON GATEWAY, SECTOR 112-113, GURUGRAM



## LIFT LOBBY SIGN LAYOUT

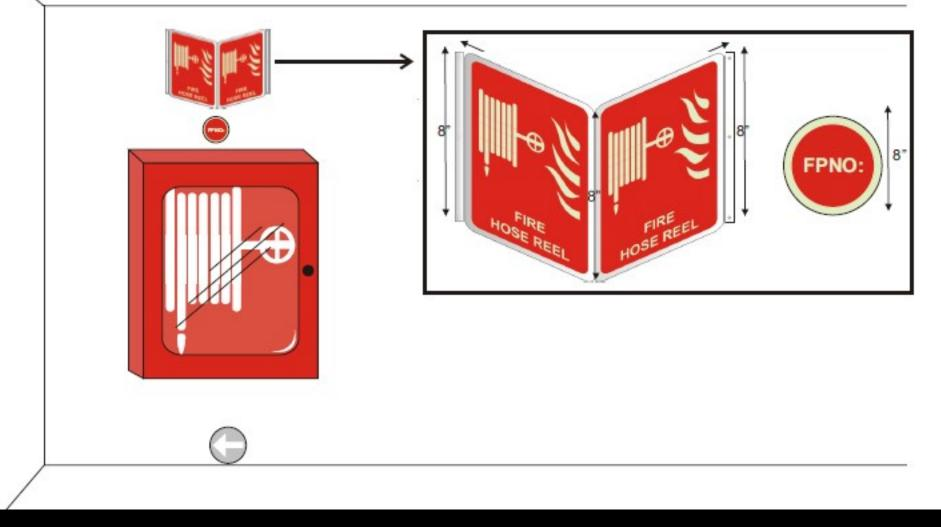




PROPOSED SIGNAGES & WAY FINDING DESIGN FOR GURGAON GATEWAY, SECTOR 112-113, GURUGRAM

GURG

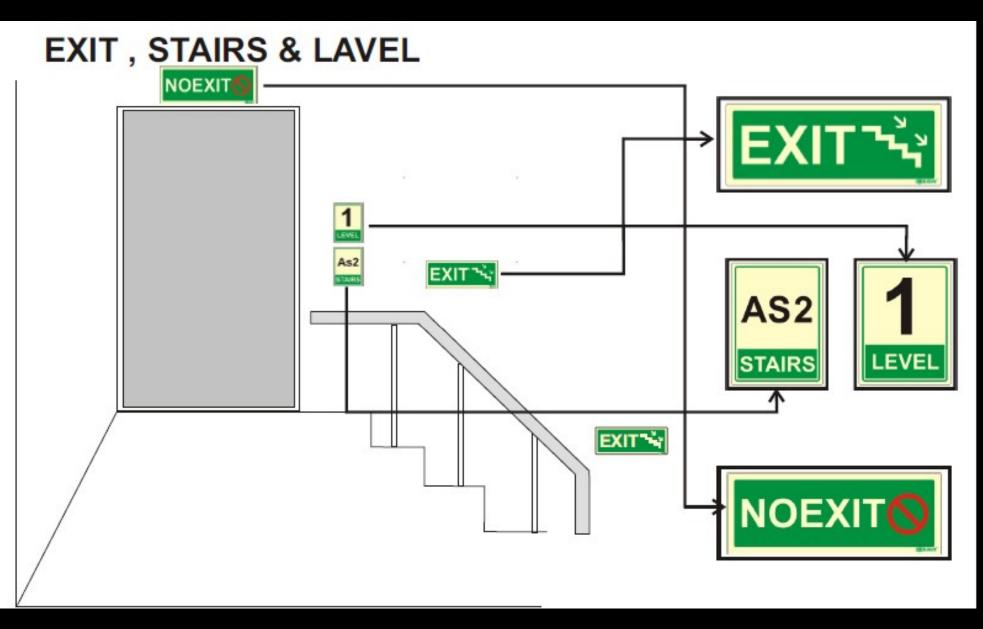
# FIRE HOSE REEL





PROPOSED SIGNAGES & WAY FINDING DESIGN FOR GURGAON GATEWAY, SECTOR 112-113, GURUGRAM

GURG GURG



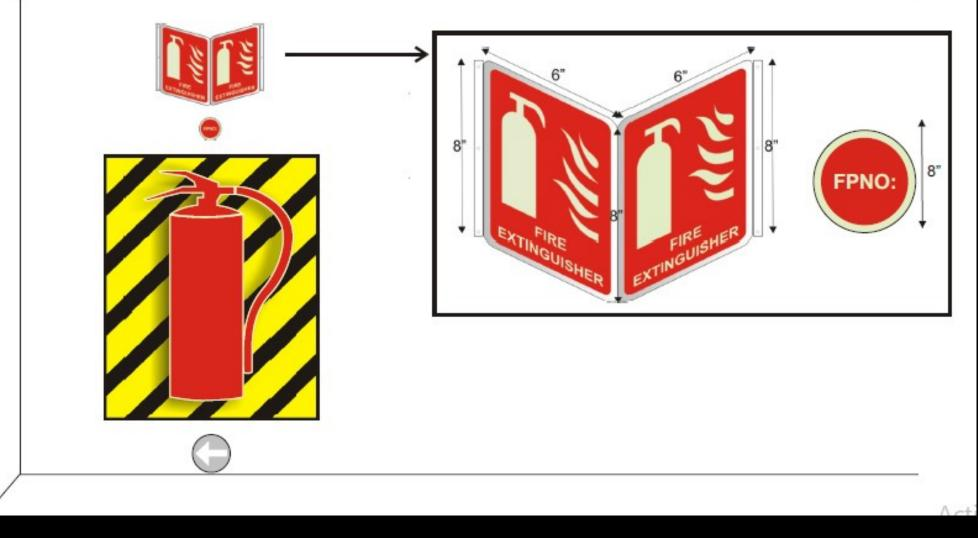


PROPOSED SIGNAGES & WAY FINDING DESIGN FOR GURGAON GATEWAY, SECTOR 112-113, GURUGRAM

GURG

TATA

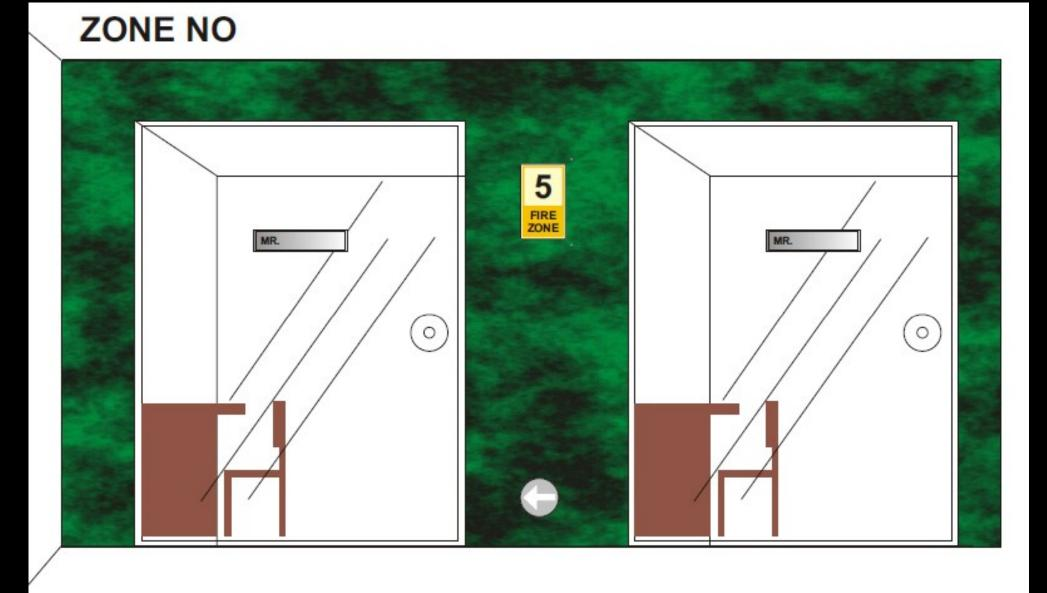
## FIRE EXTINGUISHER





PROPOSED SIGNAGES & WAY FINDING DESIGN FOR GURGAON GATEWAY, SECTOR 112-113, GURUGRAM

GURG G







PROPOSED SIGNAGES & WAY FINDING DESIGN FOR GURGAON GATEWAY, SECTOR 112-113, GURUGRAM

# THANK YOU



M/s CONVERGE , EA 336, MAYA ENCLAVE, DELHI 110064 Email : <u>marketing@convergemail.com</u> Mobile: +919810031155

Reg. Office : B-31, DSIIDC Complex, Kirti Nagar, Delhi – 110015 Phone – +91 11 41812279, +91 9810031155 Website : www.convergedesign.co.in Email : converge\_ice@yahoo.co.in